icf.com





ITS AMT Quarterly Stakeholder Meeting

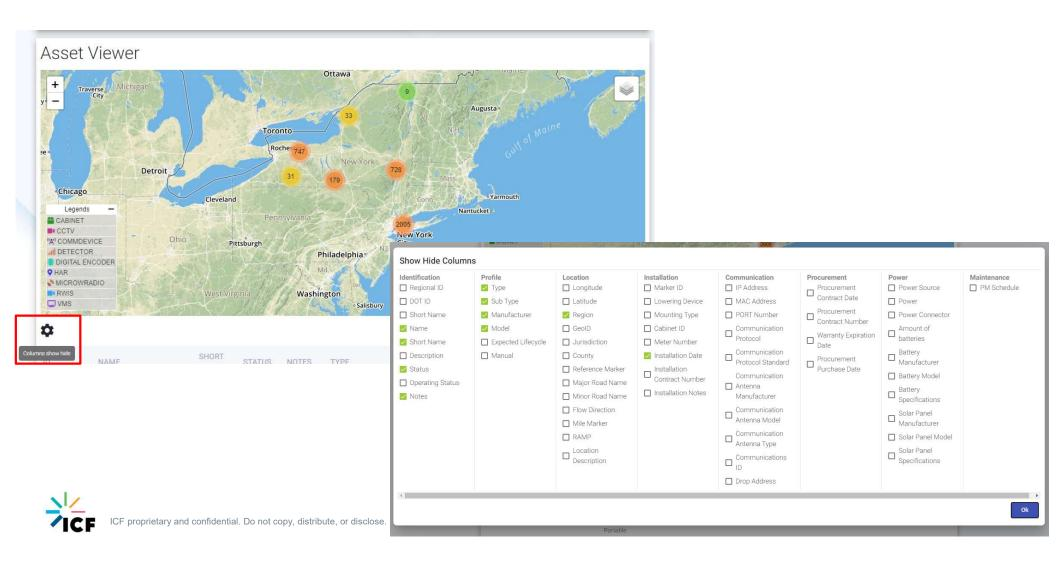
Prepared by ICF 10/05/2020

Agenda Topics

- Recent Enhancements
- Open Discussion
- Data Governance
- Other Business Reporting and Next Steps



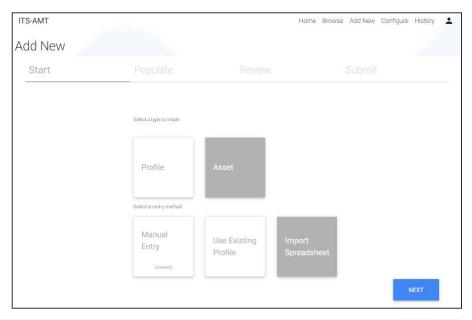
1. Customized Column Feature

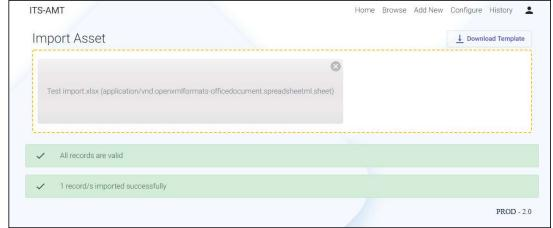


2. Import Asset Feature

Steps:

- 1. Add New → Asset, Import Spreadsheet → Next
- 2. Download Template
- 3. Fill out template with new asset data
 - · Leave ID column (A) empty
 - Profile section (columns K-P) must correlate with an existing profile in the system
 - Data must match appropriate asset type fields
- 4. Drag and drop OR click in the yellow box to select your template file







Open Discussion

Roll Call by Group:

• Group 1: Regions 1, 2, 3, 4, 5

• Group 2: Regions 6, 7, 8

• Group 3: Regions 10, 11

Examples:

Are you experiencing any bugs with the new features?

Difficulties updating or adding new data?

Best practices you have come across?



Next Steps:

Priority Data Fields:

- Location Latitude/Iongitude, County, Region, etc.
- IDs Regional ID
- Installation Installation date*
- Contacts
- Procurement

